Candidate Name	Centre Number				Candidate Number					

## GCSE MUSIC

## UNIT 3

#### **APPRAISING**

### **Mock Assessment Materials**

#### **NOVEMBER 2017**

### 1 hour approximately

Examiners Use Only				
Question	Max	Mark		
1	9			
2	9			
3	9			
4	9			
5	9			
6	9			
7	9			
8	9			
9	9			
TOTAL	72			

#### **INSTRUCTIONS TO CANDIDATES**

Use black ink or black ball-point pen. Do not use gel pen. Do not use correction fluid.

Write your name, centre number and candidate number in the spaces at the top of this page.

Answers to all questions, including rough work, should be made in the spaces provided in the answer book.

Answers in **music notation may be written in pencil** or ink.

#### **INFORMATION FOR CANDIDATES**

The appraising examination consists of 8 questions on the areas of study.

Full instructions are included on the CDs which will be played to you.

The maximum mark for this examination is 72.


The allocation of marks is given at the end of each question or part-question.

At the end of this examination this answer book must be handed to the invigilator.

# Area of study 1: Musical Forms and Devices

Prepared Extract. Listen to the following extract from the *Rondeau* from Purcell's *Abdelazar* suite. A skeleton score is provided and the extract will be played three times with a 30 second pause between each playing. There will be a 2 minute silence after the final playing for you to complete your answer. [9]

You now have 1 minute to read the questions and look at the score before the first playing of the extract.







(a) What is the key of the Rondeau? [1]
 (b) Underline the term which accurately describes the time signature. [1]
 Simple Triple Compound Triple
 (c) Name the interval played in the violin II in bar 3 as indicated by the bracket [1]

.....

(d) Give **bar** and **beat numbers** where examples of the following musical features are found in the score. (e.g. 9<sup>6</sup> means bar 9, crotchet beat 6) [2]

Feature	Bar & Beat
Sub - Dominant chord	
Perfect cadence	

You will hear an extract from another instrumental composition. It will be played three times with a 30 second pause between each playing. There will be a 2 minute silence after the final playing for you to complete your answer. [9]

You now have 30 seconds to read the questions before the first playing of the extract.

You may wish to place a tick  $\checkmark$  in the box each time you hear the extract.

	, i					
(a)	Underline	the <b>period</b> in w	hich this m	usic was compo	osed.	[1]
	Baroque	Cl	assical	Rom	antic	
(b)	State the	time signature	of the musi	С.		[1]
(c)	Suggest a	a suitable <b>tempo</b>	<b>o</b> marking fo	or this piece of r	nusic.	[1]
(d)	What <b>typ</b> e	<b>e</b> of ensemble is	s performing	this piece?		[1]
(e)	Underline	the correct ton	ality of the	music.		[1]
	Ma	ajor	Pentaton	ic	Minor	
(f)	Identify <b>tv</b>	<b>vo</b> features of th	ie <b>texture</b> o	f the music hea	rd in this extract.	[2]
	(i)					
	(ii)					
(g)	In the tab	le below, <b>tick tv</b>	<b>vo</b> musical f	eatures heard i	n this piece:	[2]
		Musical Fe	eature	Tick		
		Acciaccaturas				
		Pizzicato				

Perfect Cadence

Anacrusis




## Area of study 2: Music for Ensemble

3. You will hear an extract from a performance of the song **Somewhere** from West Side Story. It will be played **four** times with a **30 second** pause between each playing. There will be a **3 minute** silence after the final playing for you to complete your answer. The melody is printed below.

[9]

You now have 1 minute to look at the melody and read the questions before the first playing of the extract.

You may wish to place a tick  $\checkmark$  in the box each time you hear the extract.



Complete the following questions, while listening carefully to the extract. a) Name the **cadence** heard in bars  $11^3 - 12$ . (i) [1] ..... Complete the **missing notes** of the melody in bars  $9 - 10^{1}$ . (ii) (The rhythm is given for you.) [4] (b) You now have 3 minutes to complete the following questions, referring to the given score. (i) Insert the correct time signature at the beginning of the music. [1] (ii) Give the full name of the **key** of the extract (e.g. Bb major) [1] ..... (iii) Name the **new key** at bar 21 after the modulation (e.g. Bb major) [1] ..... (iv) From which **type** of large scale work is this song taken? [1] .....

4. You will now hear an extract of Welsh music entitled *Tan yn Llyn*. The extract will be played **twice** with a **30 second** pause after each playing. [9]

You now have 30 seconds to read the questions before the first playing of the extract.

You may wish to place a tick  $\checkmark$  in the box each time you hear the extract.



(a) Name an **instrument** which plays the accompaniment. [1]

.....

(b) Listen carefully to the words *Tan, Tan, Tan, Tan.* 

[1]

Identify the correct **notation** by ticking the correct answer from the 3 choices below.



(c) Underline the correct term used to describe the setting of the words to the music [1]

```
Melismatic Strophic Syllabic
```

- (d) Complete the following sentences with the correct musical term. [3]
  - 1. The **texture** of the singing in the 2<sup>nd</sup> half of the extract is.....
  - 2. The **tonality** of the music in this extract is.....
  - 3. The **tempo** of the music in this extract is.....

(e)	What is the <b>genre</b> of the extract?	[1]
	Ballad	
	Cerdd Dant	
	Folk Song	
(f)	Give <b>two</b> features of this <b>style</b> of music.	[2]
	(i)	
	(ii)	

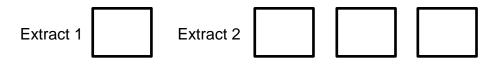
[9]

## Area of study 3: Film Music

5. You will hear **two** extracts of music. Extract 1 will be played **once only**, and extract 2 will be played **three** times in order for you to complete the additional question. There will be a **2 minute** silence after the final playing for you to complete your answer.

You now have 30 seconds to read the questions below.

You may wish to place a tick  $\checkmark$  in the box each time you hear the extract.



#### (a) Extract 1

(i) Underline the word which best describes the **string technique** heard at the start of the extract. [1]

	Staccato	Glissando	Pizzicato	)	Arco	
(ii)	Underline the	time signatur	<b>e</b> of the musi	C.		[1]
	2 4	3 4	4 4	6 8		
(iii)	Underline an a	appropriate <b>dy</b>	<b>namic</b> markir	ng for th	e end of the extract.	[1]
	ff	f	mf	p		

# (b) Extract 2

(i) Underline the main family of instruments heard at the start of the excerpt. [1]

	Brass	Strings	Synthesiz	zed sounds	Percussion
(ii)	Underline the	time signatu	re of the musi	с.	[1]
	2 4	3 4	4 4	6 8	
(iii)	Underline the vocal melody		est describes	the musical device h	neard in the [1]
	Conjunct Mo	vement	Ornamentatio	on Imitation	Syllabic
c)	must explair	n your observa		ne mood of tension E idering the use of <b>m</b> in the music.	

6. You will hear a further extract of film music. It will be played **three** times. There will be a **5 minute** silence after the final playing for you to complete your answer.

You now have 30 seconds to read the questions.

You may wish to place a tick 🗸 in the box each time you hear the extract.



Describe the use of musical elements in the extract. In your answer you may refer to: [9]

• structure

•

- rhythm
- dynamics
- melody
- harmony
- texture
- style
- mood

You must organise your answer and write accurately using specialist terminology.


You may make rough notes on this page and begin your answer on page 13.

## Area of study 4: Popular Music

Prepared Extract. Listen to the following extract from Handbags and Gladrags, which will be played three times. There will be a 30 second pause between each playing and a 2 minute silence after the final playing for you to complete your answer.

You now have 30 seconds to read the questions.


You may wish to place a tick  $\checkmark$  in the box each time you hear the extract.



- (a) This extract consists of two sections. Identify the two sections. [2]
  First section......
  Second section.....
- (b) Underline the **solo orchestral instrument** playing in the introduction. [1]

Flute Oboe Clarinet Bassoon

(c) Which is the correct melody being played by this instrument? [1]



### (e) **Three** of the following statements are true. Tick the **three** statements that you believe to be true.

[3]

Statement	Tick (for True)
The tempo is Adagio	
In the first two bars of the verse the bass line ascends	
In the first two bars of the verse the bass line descends	
The texture is homophonic in the extract	
The texture is monophonic in the extract	

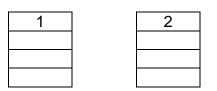
(f) (i) Who **re-released** the song in 2001? [1]

(ii) Underline the <b>style</b> of the song.						
Reggae	Рор	Rap	Soul			

 Finally, you will hear two versions of *Want You More* originally performed by Robert Palmer. Each version will be played three times. There will be a 2 minute silence after the final playing of the last extract for you to complete your answer.

You now have 30 seconds to read the questions.

You may wish to place a tick  $\checkmark$  in the box each time you hear each version.



#### Version 1

(a) Two of the following statements are true. Tick ✓ the two statements that you believe to be true of version 1. [2]

Statement	Tick (for True)
The vocals enter immediately	
There is use of synthesized sounds in the accompaniment.	
There is use of strings in the instrumental	
Backing vocals join in the chorus	

#### Version 2

(b) You will now hear another version of *Want You More.* 

Underline the **solo** instrument heard at the start. [1]

Violin Guitar Bass Guitar Harp

(c) Compare the two versions, referring to contrasts in **instrumentation** and any other features of interest. When describing Version 2, concentrate on the **differences** in the music. Write your answers in the columns provided below.

[2+4]

Version 1	Differences heard in Version 2
Instrumentation	Instrumentation
Features of Interest	Features of Interest